

A35224-

base number

Temperature (Diamond)

1.To build a product code in our configurator select the specify button on the base model # product page

2. To build a manual product code on this datasheet choose from the options listed below in blue font and add the suffix to the base model #

#### GENERAL

Series: Bioniq Subseries: Bioniq Round Adjustable Brand: Prolicht Division: Architectural Mounting Type: Recessed Mounting Location: Ceiling Subcategory: Downlight

**PHYSICAL** Shape: Round Diameter (mm): 107 Diameter (in): 4 1/16 Height (mm): 112 Height (in): 4 1/16 Ceiling Thickness (mm): 10 / 12.5 / 15 Ceiling Thickness (in): 3/8 or 1/2 or 9/16 Min. Recessing Depth (mm): 130 Min. Recessing Depth (in): 5  $^1\!\!/_{\!8}$ Light Distribution: Adjustable / Downlight Weight (kg): 0.47

Weight (lbs): 1.04 Fixture Finish: SSR / BKV / CWI / CRY / HAB / LAG / UFT / ITA / RUA / RUR / MIC / FTG / MYG / TWT / LOD / PUS / FRO / FUP / KIA / POP / BLS / SPG /

MEY / GOH / GUM / CHC / COM / ABZ / JAG / OBR / MOS / ROR Fixture Material: Aluminum Die Cast Cut-out Measurements: 98mm / 3 7/8"

#### **ELECTRICAL**

Lamp Type: LED (Zhaga Standard) Input Wattage (W): 13.2 / 16.5 Total Output Wattage (W): 12 / 15 Dimming: Tri-Mode (Non-Dimming and Phase Dimming (120Vac only) and 0-10V Dimming) Driver Included: No Driver Location: Recessed Housing

Driver Type: Constant Current - Universal Driver Class: Class 2 Housing: See components

Input Voltage (V): 120 - 277 Constant Current (MA): 350

Number of LEDs: 1

Color Temperature (°K): 2700 / 3000 / 3500 / 4000 Max. Delivered Lumen (lm): 850 / 950 / 1019 / 1040

Nominal Lumen (lm): 960 / 1070 / 1156 / 1180

CRI: >90 CRI

Efficiency (%): 0.885 Lamp Life (hrs): 50000

OPTICAL


Reflector°: 10

Adjustability: Rotational 355°; Tilt 30°

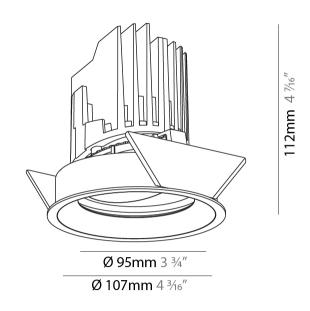
**RATINGS AND CERTIFICATIONS** 

Certified By: Certified for North American Standards

IP rating: IP20























A35224-

| PROJECT   |  |  |
|-----------|--|--|
| TYPE      |  |  |
| SPECIFIER |  |  |
| QUANTITY  |  |  |
| DATE      |  |  |







### A35236-

base number

Temperature (Diamond)

1.To build a product code in our configurator select the specify button on the base model # product page

2. To build a manual product code on this datasheet choose from the options listed below in blue font and add the suffix to the base model #

#### GENERAL

Series: Bioniq Subseries: Bioniq Round Adjustable Brand: Prolicht Division: Architectural Mounting Type: Recessed Mounting Location: Ceiling Subcategory: Downlight

**PHYSICAL** Shape: Round Diameter (mm): 107 Diameter (in): 4 1/16 Height (mm): 112 Height (in): 4 1/16 Ceiling Thickness (mm): 10 / 12.5 / 15 Ceiling Thickness (in): 3/8 or 1/2 or 9/16 Min. Recessing Depth (mm): 130 Min. Recessing Depth (in):  $5\frac{1}{8}$ Light Distribution: Adjustable / Downlight Weight (kg): 0.47

Weight (lbs): 1.04 Fixture Finish: SSR / BKV / CWI / CRY / HAB / LAG / UFT / ITA / RUA / RUR / MIC / FTG / MYG / TWT / LOD / PUS / FRO / FUP / KIA / POP / BLS / SPG / MEY / GOH / GUM / CHC / COM / ABZ / JAG / OBR / MOS / ROR

Fixture Material: Aluminum Die Cast Cut-out Measurements: 98mm / 3 7/8"

#### **ELECTRICAL**

Lamp Type: LED (Zhaga Standard) Input Wattage (W): 13.2 / 16.5 Total Output Wattage (W): 12 / 15 Dimming: Tri-Mode (Non-Dimming and Phase Dimming (120Vac only) and 0-10V Dimming) Driver Included: No Driver Location: Recessed Housing Driver Type: Constant Current - Universal Driver Class: Class 2 Housing: See components Input Voltage (V): 120 - 277 Constant Current (MA): 350

Number of LEDs: 1

Color Temperature (°K): 2700 / 3000 / 3500 / 4000 Max. Delivered Lumen (lm): 790 / 880 / 951 / 970 Nominal Lumen (lm): 960 / 1070 / 1156 / 1180 CRI: >90 CRI Efficiency (%): 0.885 Lamp Life (hrs): 50000

#### OPTICAL

Reflector°: 10 Optic°: Lens Pack - No Lens Adjustability: Rotational 355°; Tilt 30°

### **RATINGS AND CERTIFICATIONS**

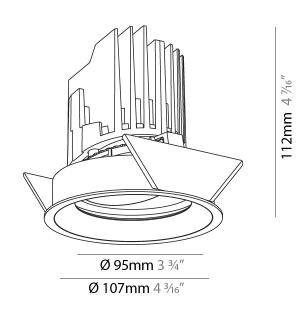
Certified By: Certified for North American Standards

IP rating: IP20

Zaneen Group Inc. © 2024, T 1800-388-3382, F 416-247-9319, www.zaneen.com

| PROJECT   |  |
|-----------|--|
| TYPE      |  |
| SPECIFIER |  |
| QUANTITY  |  |
| DATE      |  |





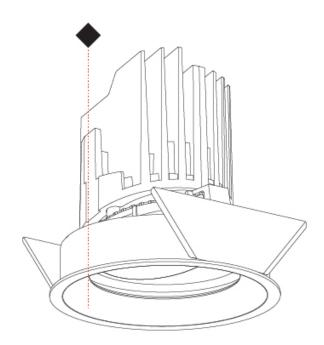


Page 3/6



A35236-

| PROJECT   |  |  |
|-----------|--|--|
| TYPE      |  |  |
| SPECIFIER |  |  |
| QUANTITY  |  |  |
| DATE      |  |  |







# **BIONIQ**

| PROJECT   |  |
|-----------|--|
| TYPE      |  |
| SPECIFIER |  |
| QUANTITY  |  |
| DATE      |  |

#### **Fixture Finish**



Digital: Not all screens are calibrated the same, and therefore, colors will appear differently betwee Physical: When texture is involved, there will be variations in color, character and tone within a pro



and between product families.



# **BIONIQ**

# **LEGEND**

| 140                   |  | _        |  | 1             | : LIED (   |
|-----------------------|--|----------|--|---------------|--|
| $\perp$               | floor-mounted  | ¥        | pivotable  | ⊛             | special LED (upon request) RGB, RGBW, tunable,<br>gold+, meat+, art+, fashion+                 |
| 7                     | wall and ceiling: recessed and surface mounted               | 0        | rotating   | 0             | warm dim / natural dimming LED   |
| $\overline{\uparrow}$ | ceiling-mounted and wall-mounted                             | Œ        | illuminate tilted  | 0             | rechargeable battery powered   |
| $\rightarrow$         | wall-mounted   | I        | color of suspension cable                                    | in the second | fixture with natural vivid LED (upon request)  |
| Y                     | omni-directional light distribution                          | 1        | length of suspension cable                                   | CRI           | color rendering index  |
| À                     | direct light distribution                                    | Δ        | reflector degree selection                                   | (K)           | color temperature  |
|                       | direct/indirect light distribution                           | s s      | super spot   | LM            | lumen (luminous flux)  |
| M                     | indirect light distribution                                  | *        | lens   | ₩)            | efficacy (lumens per watt)   |
|                       | asymmetric light distribution                                | 8        | lens pack  | UGR           | Unified Glare Rating (UGR) range from 5-40   |
|                       | aura light distribution                                      | 0        | shine ring   | *             | marine grade (AISI 316 stainless steel)  |
| R                     | round wall or ceiling cut-out                                | 0        | integrated shine ring with diffuser                          | 30            | walk on  |
| Z)                    | square wall or ceiling cut-out                               |          | free individual colors 01-29                                 | <b>②</b>      | drive on   |
| 4                     | the supplied jig specifies the cutout dimensions             | Ĉ        | individual colors: 00 (free of charge), 01-25 (extra charge) | OSC           | Dark Sky Compliance  |
| <b>d</b> •.→          | minimum distance (meters) lamp - object                      | <b>♦</b> | luminaire part to be colored (F1)                            | Ġ             | Americans with Disabilities Act (less than 4" off the wall located between 27"-84" from floor) |
| 主                     | recessed depth   |          | luminaire part to be colored (F2)                            |               | lamp protected against explosion   |
| 1                     | ceiling thickness in mm                                      |          | luminaire part to be colored (F3)                            |               | blown glass using traditional methods by master glass blower                                   |
| 1                     | ceiling thickness selection                                  |          | luminaire part to be colored (F4)                            |               | acoustic material  |
|                       | dimmable DP (phase), DV (0-10V), DD (dali), DS (step-dim)    | •        | luminaire part to be colored (F5)                            |               | protection class I, protection insulation  |
| E NORTH               | included or excluded LED driver/transformer/<br>control gear | •        | color of 3-circuit adaptor                                   |               | protection class II, protection insulation   |
| ४                     | separately switchable  | $\odot$  | indirect diffuser  |               | ETL Certified to UL and CSA Standards  |
| <b>9</b>              | sensor   | 0        | direct diffuser  | c (U) us      | UL Certified to UL and CSA Standards   |
|                       | remote control   | 1        | ball-proof (upon request)                                    | <b>®</b> :    | CSA Certified to UL and CSA Standards  |
| J                     | available upon request                                       | 0        | accessory  | <b>Z</b>      | Certified for North American Standards   |

## **IP RATING**

| IP20 | protected against ingress of solid bodies greater than 12.5mm (finger)  |
|------|---|
| IP33 | protected against ingress of solid bodies greater than 2.5mm protected against sprays of water up to 60 degrees from the vertical (rain)      |
| IP40 | protected against ingress of solid bodies greater than 1mm (wire) no protection against the ingress of moisture                               |
| IP43 | protected against ingress of solid bodies greater than 1mm (wire) protected against sprays of water up to 60 degrees from the vertical (rain) |
| IP44 | protected against ingress of solid bodies greater than 1mm (wire) protected against water splashed from all directions                        |
| IP54 | protected against limited ingress of dust (wet rooms/covered outdoor areas) protected against water splashed from all directions              |
| IP65 | protected against ingress of dust protected against jets of water   |
| IP66 | protected against ingress of dust<br>protected against powerful jets of water or heavy seas   |
| IP67 | protected against ingress of dust<br>protected against immersion of water between 15cm - 1m for 30 minutes                                    |
| IP68 | protected against ingress of dust protected against immersion of water under pressure for long periods  |

## **IK RATING**

above the surface)

| IK02 | above the surface)  |
|------|---|
| IK03 | protected against 0.35 joules impact (equivalent to 0.25kg mass dropped from 140mm above the surface) |
| IK04 | protected against 0.5 joules impact (equivalent to 0.25kg mass dropped from 200mm above the surface)  |
| IK05 | protected against 0.7 joules impact (equivalent to 0.25kg mass dropped from 280mm above the surface)  |
| 1K06 | protected against 1 joules impact (equivalent to 0.25kg mass dropped from 400mm above the surface)    |
| IK07 | protected against 2 joules impact (equivalent to 0.5kg mass dropped from 400mm above the surface) $$  |
| IK08 | protected against 5 joules impact (equivalent to 1.7kg mass dropped from 300mm above the surface)     |
| IK09 | protected against 10 joules impact (equivalent to 5.0kg mass dropped from 200mm above the surface)    |

protected against 20 joules impact (equivalent to 5.0kg mass dropped from 400mm above the surface)

protected against 0.14 joules impact (equivalent to 0.25kg mass dropped from 56mm

protected against 0.2 joules impact (equivalent to 0.25kg mass dropped from 80mm